

Specifications

Eave height:

3.00m

Span width:

15.00m

Peak height:

8.50m

Ridge height:

5.51m

Bay distance:

5.00m

Roof pitch:

18°

Number of gable uprights:

2 Gable upright (per end)

Longest component:

8.00m

Max allowed wind speed:

102 km/h (0.50kN/m²)

Main profile size:

202/122/4mm (4-channel)

Eave connection type:

Sliding connection

Aluminium type:

European - Hard Pressed Extruded Structural Aluminium

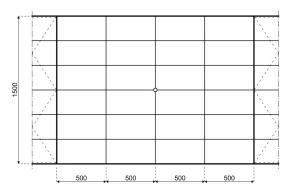
Connecting components:

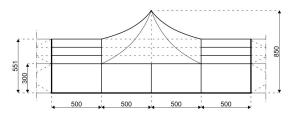
European - hot dipped, structural grade corrosive resistant galvanised steel

Roof covering type:

Premium grade, high gloss white, PVC coated polyester fabric - UV resistant and flame retardant according to: DIN 4102 B1, M2; BS 5438/7837; USA NFPA701.





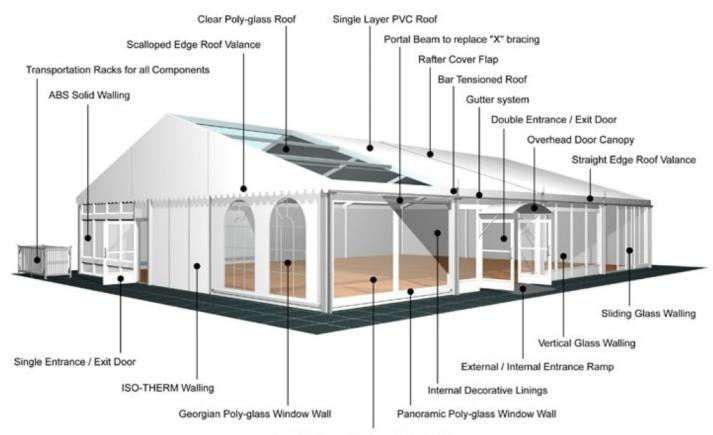


Central America

Greece



Accessories



Steel Sub-frame Flooring with Timber Boards, Aluminium Cassette Flooring with Ply Boards or Heavy Duty Floor System

Central America

Greece