

## **Specifications**

Eave height:

3.00m

Span width:

15.00m

Ridge height:

4.88m

**Bay distance:** 

5.00m

Roof pitch:

18°

Number of gable uprights:

2 Gable upright (per end)

Longest component:

5.40m

Minimum length:

10.00m

Maximum length:

Unlimited in 5.00m increments

Max allowed wind speed:

102 km/h (0.50kN/m<sup>2</sup>)

Main profile size:

220/100/3mm or 220/100/4mm (4-channel)

**Eave connection type:** 

Aluminium Sliding / Twin Plate

**Aluminium type:** 

European - Hard Pressed Extruded Structural Aluminium

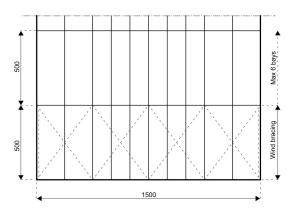
Connecting components:

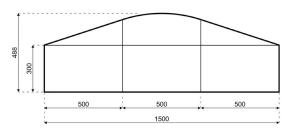
European - hot dipped, structural grade corrosive resistant galvanised steel

Roof covering type:

Premium grade, high gloss white, PVC coated polyester fabric - UV resistant and flame retardant according to: DIN 4102 B1, M2; BS 5438/7837; USA NFPA701.





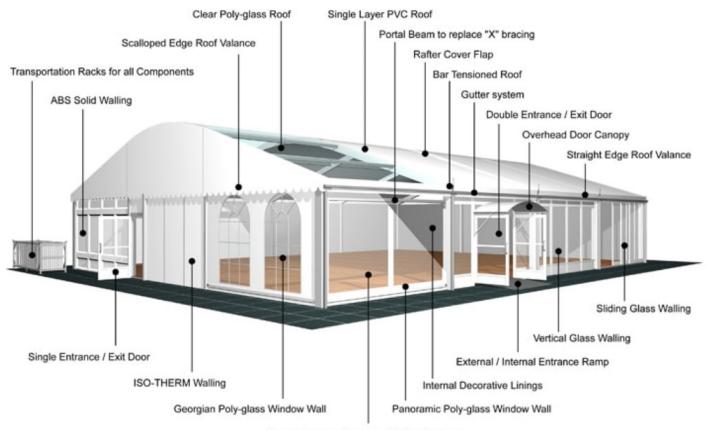


Central America

Greece



## **Accessories**



Steel Sub-frame Flooring with Timber Boards, Aluminium Cassette Flooring with Ply Boards or Heavy Duty Floor System

Central America

Greece