

Specifications

Eave height:

2.40m

Span width:

25.00m

Ridge height:

6.55m

Bay distance:

5.00m

Roof pitch:

18°

Number of gable uprights:

4 Gable upright (per end)

Longest component:

10.64m

Minimum length:

20.00m

Maximum length:

Unlimited in 5.00m increments

Max allowed wind speed:

102 km/h (0.50kN/m²)

Main profile size:

225/101/3.5/5.5mm or 220/100/4mm

Eave connection type:

Aluminium Sliding / Twin Plate

Aluminium type:

European - Hard Pressed Extruded Structural Aluminium

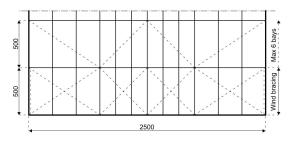
Connecting components:

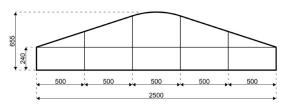
European - hot dipped, structural grade corrosive resistant galvanised steel

Roof covering type:

Premium grade, high gloss white, PVC coated polyester fabric - UV resistant and flame retardant according to: DIN 4102 B1, M2; BS 5438/7837; USA NFPA701.





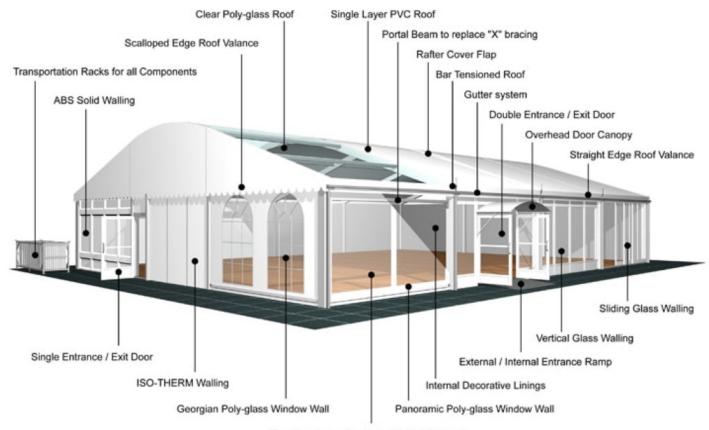


Central America

Greece



Accessories



Steel Sub-frame Flooring with Timber Boards, Aluminium Cassette Flooring with Ply Boards or Heavy Duty Floor System

Central America

Greece