

## **Specifications**

**Eave height:** 

2.40m

Span width:

3.00m

Peak height:

4.19m

Ridge height:

2.95m

**Bay distance:** 

3.00m

**Roof pitch:** 

20

Longest component:

3.74m

Minimum length:

6.00m

Maximum length:

Unlimited in 3.00m increments

Max allowed wind speed:

80 km/h (0.30kN/m<sup>2</sup>)

Main profile size:

89/48/3mm (2-channel) or 110/48/3mm (4-channel)

**Eave connection type:** 

Internal Galvanised Steel Insert

**Aluminium type:** 

European - Hard Pressed Extruded Structural Aluminium

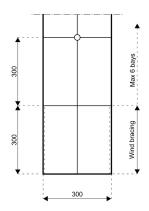
Connecting components:

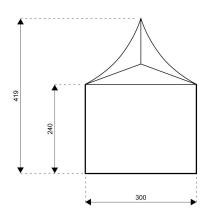
European - hot dipped, structural grade corrosive resistant galvanised steel

Roof covering type:

Premium grade, high gloss white, PVC coated polyester fabric - UV resistant and flame retardant according to: DIN 4102 B1, M2; BS 5438/7837; USA NFPA701.





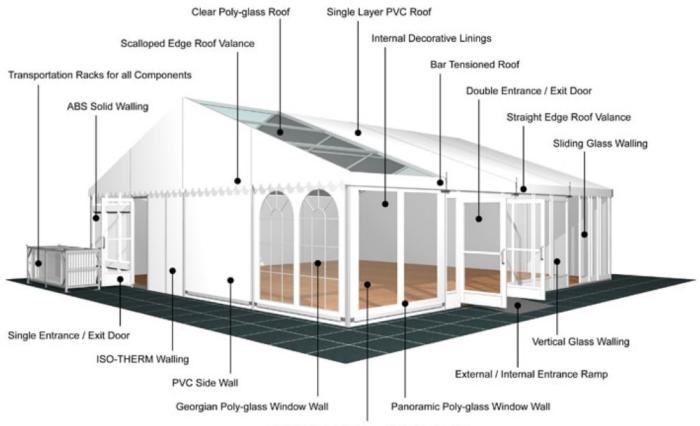


Greece

Central America



## **Accessories**



Steel Sub-frame Flooring with Timber Boards or Aluminium Cassette Flooring with Ply Boards

Central America

Greece