

## **Specifications**

Eave height:

2.40m

Span width:

8.00m

Peak height:

5.51m

Ridge height:

3.86m

**Bay distance:** 

3.00m

**Roof pitch:** 

20°

Number of gable uprights:

1 Gable upright (per end)

Longest component:

4.55m

Minimum length:

6.00m

Maximum length:

Unlimited in 3.00m increments

Max allowed wind speed:

 $80 \text{ km/h} (0.30 \text{kN/m}^2)$ 

Main profile size:

89/48/3mm (2-channel) or 110/48/3mm (4-channel)

**Eave connection type:** 

Internal Galvanised Steel Insert

**Aluminium type:** 

European - Hard Pressed Extruded Structural Aluminium

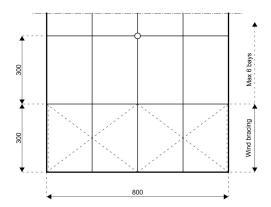
**Connecting components:** 

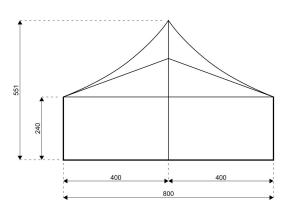
European - hot dipped, structural grade corrosive resistant galvanised steel

**Roof covering type:** 

Premium grade, high gloss white, PVC coated polyester fabric - UV resistant and flame retardant according to: DIN 4102 B1, M2; BS 5438/7837; USA NFPA701.





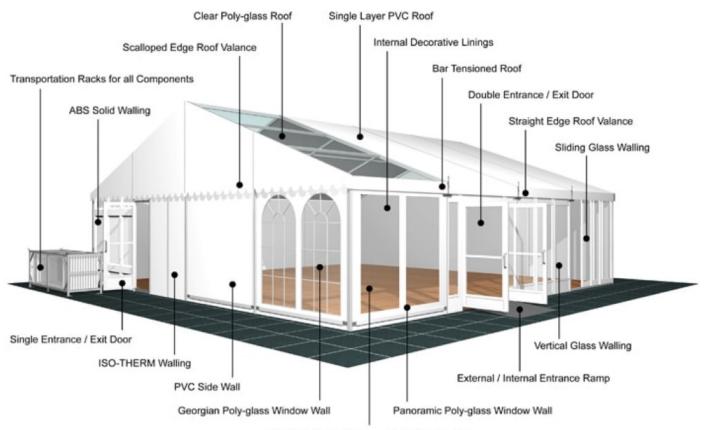


Central America

Greece



## **Accessories**



Steel Sub-frame Flooring with Timber Boards or Aluminium Cassette Flooring with Ply Boards

Central America

Greece