

## **Specifications**

**Eave height:** 

2.40m

Span width:

9.00m

Ridge height:

4.03m

**Bay distance:** 

4.50m

Roof pitch:

20°

Longest component:

4.78m

Minimum length:

9.00m

Maximum length:

9.00m

Max allowed wind speed:

80 km/h (0.30kN/m<sup>2</sup>)

Main profile size:

89/48/3mm (2-channel) or 110/48/3mm (4-channel)

**Eave connection type:** 

Internal Galvanised Steel Insert

**Aluminium type:** 

European - Hard Pressed Extruded Structural Aluminium

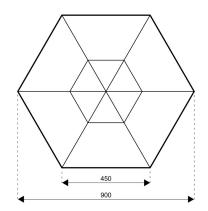
**Connecting components:** 

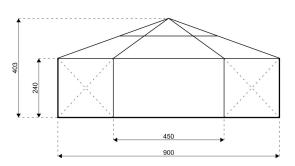
European - hot dipped, structural grade corrosive resistant galvanised steel

**Roof covering type:** 

Premium grade, high gloss white, PVC coated polyester fabric - UV resistant and flame retardant according to: DIN 4102 B1, M2; BS 5438/7837; USA NFPA701.





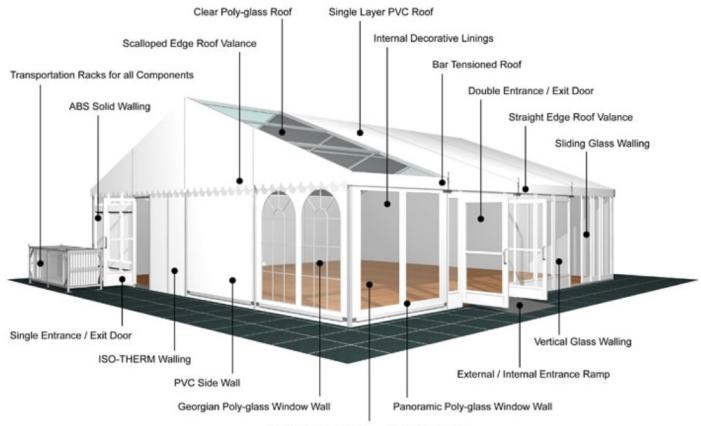


Central America

Greece



## **Accessories**



Steel Sub-frame Flooring with Timber Boards or Aluminium Cassette Flooring with Ply Boards

Central America

Greece