

Specifications

Eave height:

2.40m

Span width:

10.00m

Peak height:

6.61m

Ridge height:

4.22m

Bay distance:

3.00m

Roof pitch:

20°

Number of gable uprights:

2 Gable upright (per end)

Longest component:

5.37m

Minimum length:

6.00m

Maximum length:

Unlimited in 3.00m increments

Max allowed wind speed:

 $80 \text{ km/h} (0.30 \text{kN/m}^2)$

Main profile size:

89/48/3mm (2-channel) or 110/48/3mm (4-channel)

Eave connection type:

Internal Galvanised Steel Insert

Aluminium type:

European - Hard Pressed Extruded Structural Aluminium

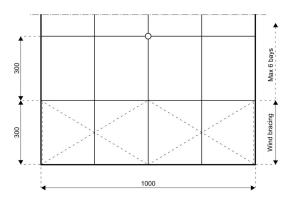
Connecting components:

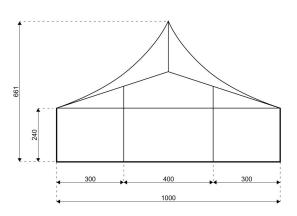
European - hot dipped, structural grade corrosive resistant galvanised steel

Roof covering type:

Premium grade, high gloss white, PVC coated polyester fabric - UV resistant and flame retardant according to: DIN 4102 B1, M2; BS 5438/7837; USA NFPA701.





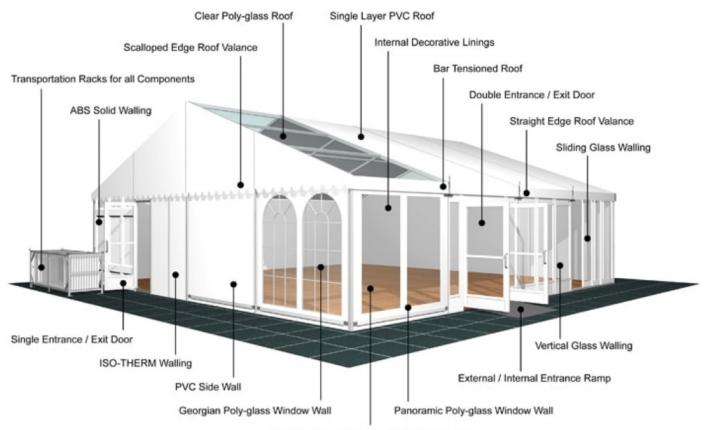


Central America

Greece



Accessories



Steel Sub-frame Flooring with Timber Boards or Aluminium Cassette Flooring with Ply Boards

Central America

Greece