

Specifications

Eave height:

3.00m

Span width:

8.00m

Peak height:

7.05m

Ridge height:

4.56m

Bay distance:

4.00m

Roof pitch:

20° inner roof pitch

Longest component:

5.60m

Minimum length:

8.00m

Maximum length:

Multiple configurations possible

Max allowed wind speed:

102 km/h (0.50kN/m²)

Main profile size:

130/70/3mm (4-channel)

Eave connection type:

Internal Galvanised Steel Insert

Aluminium type:

European - Hard Pressed Extruded Structural Aluminium

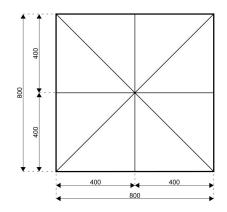
Connecting components:

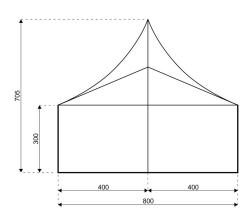
European - hot dipped, structural grade corrosive resistant galvanised steel

Roof covering type:

Premium grade, high gloss white, PVC coated polyester fabric - UV resistant and flame retardant according to: DIN 4102 B1, M2; BS 5438/7837; USA NFPA701.





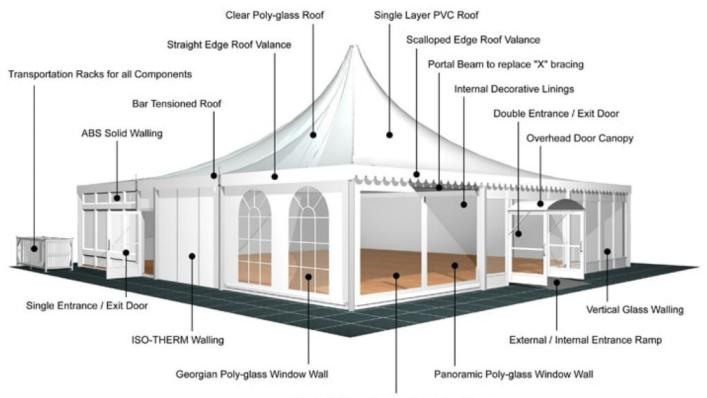


Central America

Greece



Accessories



Steel Sub-frame Flooring with Timber Boards, Aluminium Cassette Flooring with Ply Boards or Heavy Duty Floor System

Central America

Greece