

## **Specifications**

**Eave height:** 

3.00m

Span width:

25.00m

Ridge height:

10.22m

**Bay distance:** 

5.00m

Roof pitch:

45° / 15°

Number of gable uprights:

4 Gable upright (per end)

Longest component:

9.68m

Minimum length:

20.00m

Maximum length:

Unlimited in 5.00m increments

**Snow loading:** 

45 kg/m<sup>2</sup> / 9psf

Max allowed wind speed:

102 km/h (0.50kN/m<sup>2</sup>)

Main profile size:

300/122/4/6mm

**Eave connection type:** 

Galvanised steel insert

**Aluminium type:** 

European - Hard Pressed Extruded Structural Aluminium

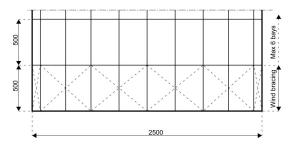
**Connecting components:** 

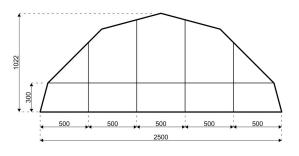
European - hot dipped, structural grade corrosive resistant galvanised steel

**Roof covering type:** 

Premium grade, high gloss white, PVC coated polyester fabric - UV resistant and flame retardant according to: DIN 4102 B1, M2; BS 5438/7837; USA NFPA701.





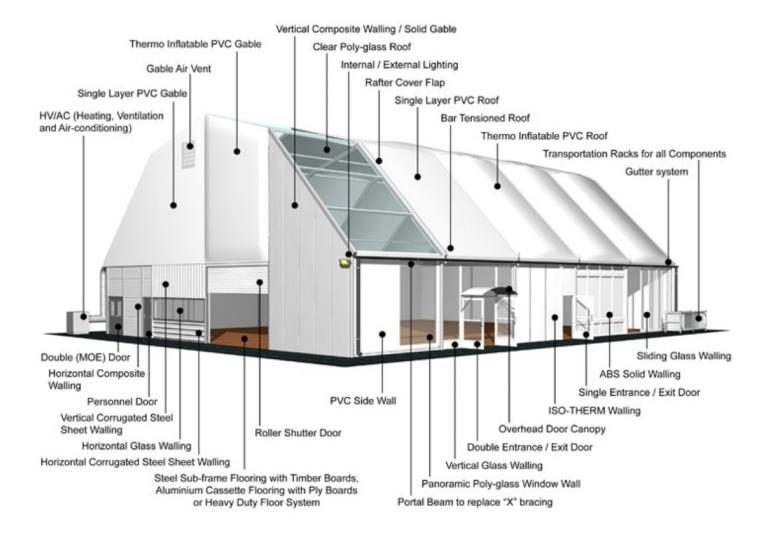


Central America

Greece



## **Accessories**



Central America

Greece