

Specifications

Eave height:

2.30m

Span width:

10.00m

Peak height:

5.62m

Ridge height:

4.12m

Bay distance:

3.82m

Roof pitch:

20°

Longest component:

5.40m

Minimum length:

N/A

Maximum length:

Multiple configurations possible

Max allowed wind speed:

80 km/h (0.30kN/m²)

Main profile size:

94/48/3mm (3 or 4-channel) or 81/48/3mm (2-channel)

Eave connection type:

Internal Galvanised Steel Insert

Aluminium type:

European - Hard Pressed Extruded Structural Aluminium

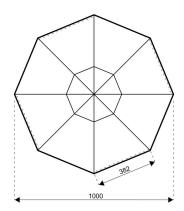
Connecting components:

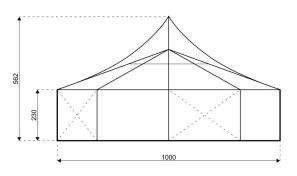
European - hot dipped, structural grade corrosive resistant galvanised steel

Roof covering type:

Premium grade, high gloss white, PVC coated polyester fabric - UV resistant and flame retardant according to: DIN 4102 B1, M2; BS 5438/7837; USA NFPA701.





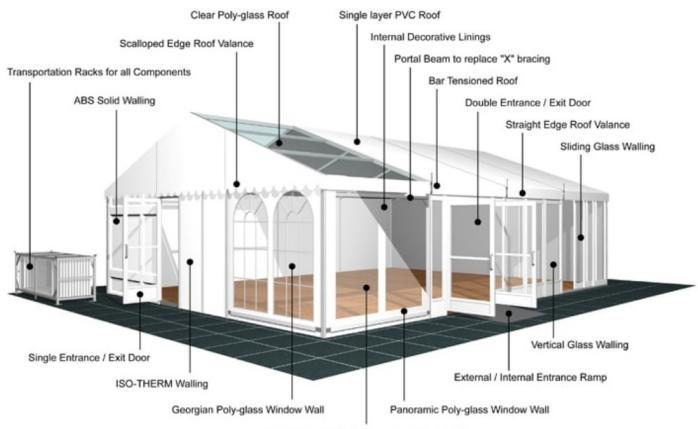


Central America

Greece



Accessories



Steel Sub-frame Flooring with Timber Boards or Aluminium Cassette Flooring with Ply Boards

Central America

Greece