

## **Specifications**

**Eave height:** 

2.30m / 3.00m

Span width:

10.00m

Ridge height:

3.93m

**Bay distance:** 

5.00m

Roof pitch:

18°

Number of gable uprights:

1 Gable upright (per end)

Longest component:

5.50m

Minimum length:

5.00m

Maximum length:

Unlimited in 5.00m increments

Max allowed wind speed:

80 km/h (0.30kN/m<sup>2</sup>)

Main profile size:

110/68/3mm (4-channel)

**Eave connection type:** 

Internal Galvanised Steel Insert

Aluminium type:

European - Hard Pressed Extruded Structural Aluminium


Connecting components:

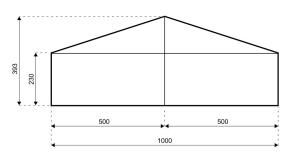
European - hot dipped, structural grade corrosive resistant galvanised steel

Roof covering type:

Premium grade, high gloss white, PVC coated polyester fabric - UV resistant and flame retardant according to: DIN 4102 B1, M2; BS 5438/7837; USA NFPA701.





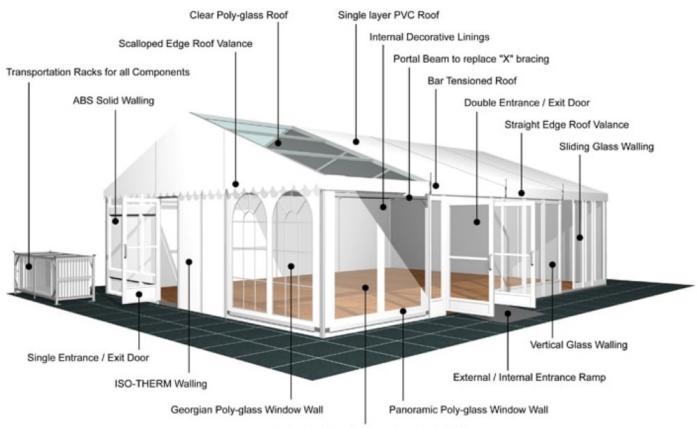


Central America

Greece



## **Accessories**



Steel Sub-frame Flooring with Timber Boards or Aluminium Cassette Flooring with Ply Boards

Central America

Greece